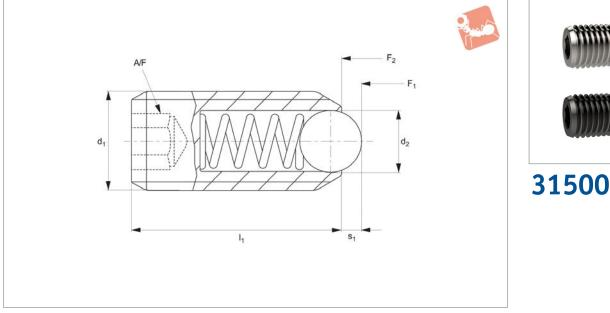


Spring Plungers with ball end & hex. socket







Material

Free cutting steel type-

Body: free cutting steel, blackened. Ball: ball bearing steel 1.3505 (100Cr6) hardened. Spring: stainless steel. Stainless steel type-

Body: stainless steel 1.4305 (AISI 303). Ball: stainless steel 1.3505 (100Cr6), hardened. Spring: stainless steel.

Technical Notes

These spring plungers may be used for

location, for applying pressure or lifting off.

Temperature range max. 250° C. Spring load * = statistical average value. For calculation of indexing resistance please refer to spring plunger technical pages.

Tips

Spring load identifier:

Normal spring load - no marking. Increased spring load - body marked with two lines.

Special types available on request.

Important Notes

All metric Wixroyd spring plungers have a coarse thread, see appendix five for thread details.

Order No.	Material	Spring load	d_1	d ₂	I_1	Spring load F_1 N ≈	Spring load F ₂ N ≈	Stroke s ₁	A/F	Weight g
31500.W0204	Stainless	Normal	M 4	2.5	12	8.5	14.0	0.8	2.0	0.7
31500.W0203	Stainless	Normal	М З	1.5	8	3.0	4.5	0.4	1.5	0.3
31500.W0205	Stainless	Normal	M 5	3.0	14	8.0	14.0	0.9	2.5	1.2
31500.W0206	Stainless	Normal	M 6	3.5	15	11.0	18.0	1.0	3.0	1.8
31500.W0208	Stainless	Normal	M 8	4.5	18	18.0	31.0	1.5	4.0	3.9
31500.W0210	Stainless	Normal	M10	6.0	23	24.0	45.0	2.0	5.0	8.1
31500.W0212	Stainless	Normal	M12	8.0	26	26.0	49.0	2.5	6.0	13.0
31500.W0216	Stainless	Normal	M16	10.0	33	41.0	86.0	3.5	8.0	32.0
31500.W0220	Stainless	Normal	M20	12.0	43	56.0	111.0	4.5	10.0	66.0
31500.W0224	Stainless	Normal	M24	15.0	48	81.0	151.0	5.5	12.0	106.0
31500.W0243	Stainless	Increased	М З	1.5	8	5.0	9.0	0.4	1.5	0.3
31500.W0244	Stainless	Increased	M 4	2.5	12	12.0	18.0	0.8	2.0	0.6
31500.W0245	Stainless	Increased	M 5	3.0	14	15.0	22.0	0.9	2.5	1.2
31500.W0246	Stainless	Increased	M 6	3.5	15	19.0	28.0	1.0	3.0	1.9
31500.W0248	Stainless	Increased	M 8	4.5	18	36.0	62.0	1.5	4.0	4.2
31500.W0250	Stainless	Increased	M10	6.0	23	57.0	104.0	2.0	5.0	8.2
31500.W0252	Stainless	Increased	M12	8.0	26	61.0	110.0	2.5	6.0	13.0
31500.W0256	Stainless	Increased	M16	10.0	33	68.0	142.0	3.5	8.0	33.0
31500.W0260	Stainless	Increased	M20	12.0	43	84.0	166.0	4.5	10.0	66.0
31500.W0264	Stainless	Increased	M24	15.0	48	127.0	237.0	5.5	12.0	107.0
31500.W0004	Steel	Normal	M 4	2.5	12	8.5	14.0	0.8	2.0	0.7
31500.W0003	Steel	Normal	М З	1.5	8	3.0	4.5	0.4	1.5	0.3
31500.W0005	Steel	Normal	M 5	3.0	14	8.0	14.0	0.9	2.5	1.2



Spring Plungers

Spring Plungers with ball end & hex. socket

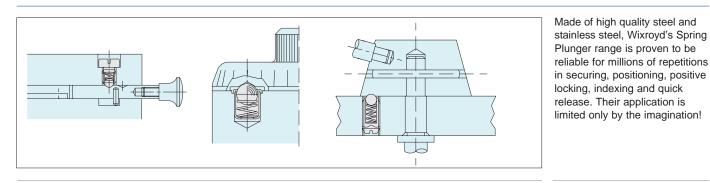


Order No.	Material	Spring load	d_1	d ₂	I_1	Spring load F_1 N \approx	Spring load F ₂ N ≈	Stroke s ₁	A/F	Weight g
31500.W0006	Steel	Normal	Μ6	3.5	15	11.0	18.0	1.0	3.0	1.8
31500.W0008	Steel	Normal	M 8	4.5	18	18.0	31.0	1.5	4.0	3.9
31500.W0010	Steel	Normal	M10	6.0	23	24.0	45.0	2.0	5.0	8.1
31500.W0012	Steel	Normal	M12	8.0	26	26.0	49.0	2.5	6.0	13.0
31500.W0016	Steel	Normal	M16	10.0	33	41.0	86.0	3.5	8.0	32.0
31500.W0020	Steel	Normal	M20	12.0	43	56.0	111.0	4.5	10.0	66.0
31500.W0024	Steel	Normal	M24	15.0	48	81.0	151.0	5.5	12.0	106.0
31500.W0043	Steel	Increased	М З	1.5	8	5.0	9.0	0.4	1.5	0.3
31500.W0044	Steel	Increased	M 4	2.5	12	12.0	18.0	0.8	2.0	0.6
31500.W0045	Steel	Increased	M 5	3.0	14	15.0	22.0	0.9	2.5	1.2
31500.W0046	Steel	Increased	Μ6	3.5	15	19.0	28.0	1.0	3.0	1.9
31500.W0048	Steel	Increased	M 8	4.5	18	36.0	62.0	1.5	4.0	4.2
31500.W0050	Steel	Increased	M10	6.0	23	57.0	104.0	2.0	5.0	8.2
31500.W0052	Steel	Increased	M12	8.0	26	61.0	110.0	2.5	6.0	13.0
31500.W0056	Steel	Increased	M16	10.0	33	68.0	142.0	3.5	8.0	33.0
31500.W0060	Steel	Increased	M20	12.0	43	84.0	166.0	4.5	10.0	66.0
31500.W0064	Steel	Increased	M24	15.0	48	127.0	237.0	5.5	12.0	107.0





Wixroyd Spring Plungers - A Range of Endless Possibilities



Three push-fit spring plungers no. 32000 have been added to the design of this recessed commercial light fitting. The push-fit design of the plunger makes for easy assembly during production. Their use greatly simplifies the mounting and servicing of the units, reducing handling costs and saving valuable operator time.

Used in conjunction with a simple hinge, Wixroyd spring plunger 32300 provides an easy and secure means to positively position and secure the back panel of a blood gas analysis machine. With both brass and stainless steel varieties, our spring plungers have a wide range of application in the medical, pharmaceutical, food and drink processing industries.



Commercial Lighting

Medical Applications

Applications

Uses

- For location, applying pressure and "lifting off".
- Securing and positioning.

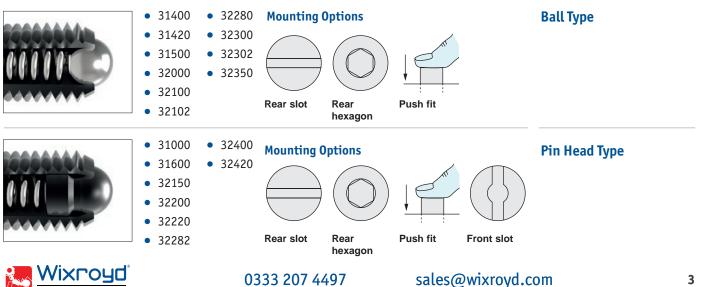
N ESSENTRA COMPAN

- Positive locking and indexing. •
- Quick release.

Industry Sectors

- Machine and fixture design.
- Measuring equipment.
- Electronic components.
- Lighting equipment.
- Medical, optics and orthopaedics.

Wixroyd Spring Plungers - Uses and Mounting Options



Positioning Elements

Wixroyd Spring Plungers

quality products



Quality products every time

- Every spring plunger that is produced on the Wixroyd assembly line is individually tested. That is how we guarantee the quality of our products.
- A Wixroyd spring plunger is tested against four key criteria during manufacture.

LLLL

Accuracy of 'S' Stroke/ Spring Range






21

Stroke Length

Start: 0 Finish: 0,8 Total Stroke S = 0,8


PASSED

Accuracy of Ball Diameter



Accuracy of Thread

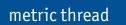
Wixroyd an essentra company



wixroyd.com



Wixroyd Spring Plungers





ISO metric coarse threads (mm)										Thread Details		
Thread (D) 3 3,5 4 4,5 5 Pitch 0,5 0,6 0,7 0,75 0,8								22 2,5	24 3,0	All Wixroyd metric spring plungers have a coarse thread		
 Stroke, or movement of plunger's ball or pin. f₁ The force required in Newtons (N) to over come the static strength of the spring and 									Spring Loads			
achieve initial movement of the plur ball or pin.		4		, s		0000	0.0.00	11100				
The force required in Newtons (N) to compress the spring until the ball on fully depressed against the plunger'	pin is		0.0			60		2				
hough dependent upon a number application specific factors, we are le to give the following guide ating to the maximum number of ring repetitions or cycles of our ring plungers.	Spring Cycles/Repetitions (m) 00'0 00'0									Typical Spring Repetitions		
100% or full stroke "s" used: approx. 300,000 cycles.	Spring C		a of optimis ing life	sed			ea of					
65% of stroke "s" used: approx 10,000,000 cycles.						spi	ninishe ring life					
						65 S	pring St	roke Us	100 ed (%)			
$\begin{array}{c} \alpha \\ \hline \\$								Calculating Indexing Resistance				
Important Note: This is only an approximation formula. For more accurate calculation the roughness of the counterpart surface as well as any variation in the plungers spring force (due to age or high repetitions) should be considered.	If α = 9 Fx =t; If α = 1.	0° 24 an <u>90</u> 2	= 24N = 13,8N		If α = Fx =		<u>60</u> 2	= 41,51	٧			
e are often asked the electrical conduc provide any reliable information relat commend you study the specific mater ake your own calculations, alternative	tivity of ou ed to this a ial propert	r spring as there ies of th	g plungers are many he spring	factors plunger	in an 's con	appl	icatio	n.We		Electrical Conductivity		
nufacturing exactly to your specific re	-					eed a	varia		n IS	Specials to Your		

low as 1,000 units. For further information, or to request a quotation, please call our sales office on 0333 207 4497.



ov-W31400-A-T-W32420-A-T-c-rnh - Updated - 27-10-2022

5